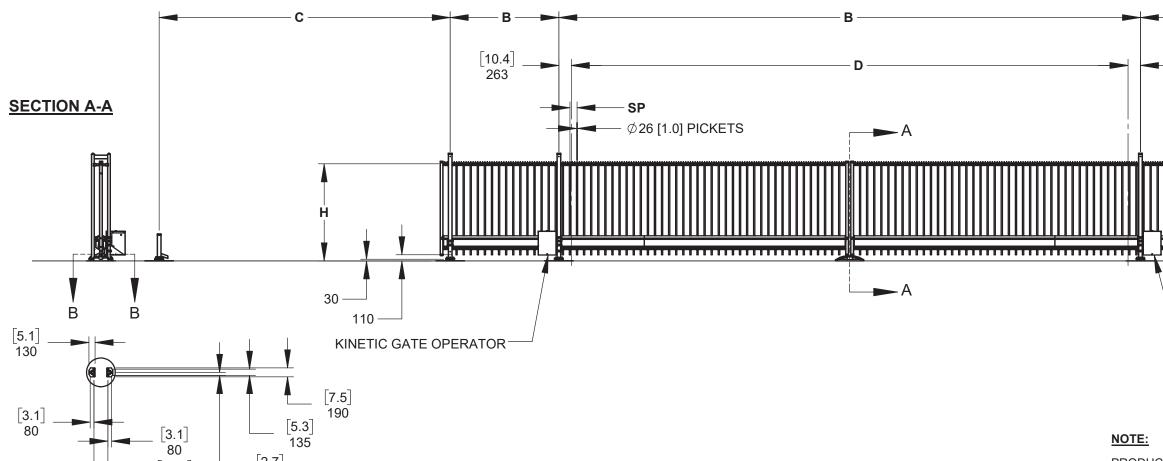
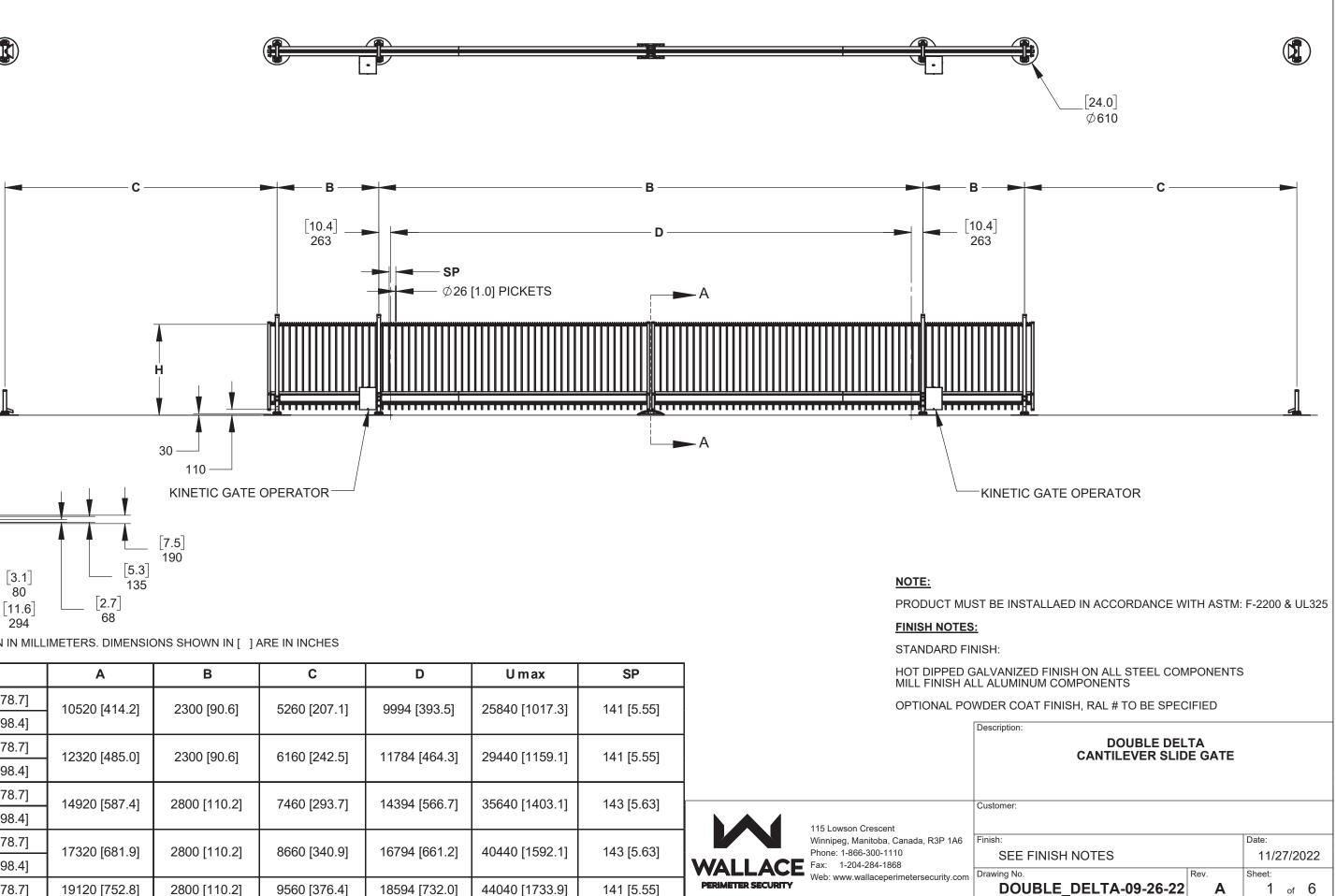
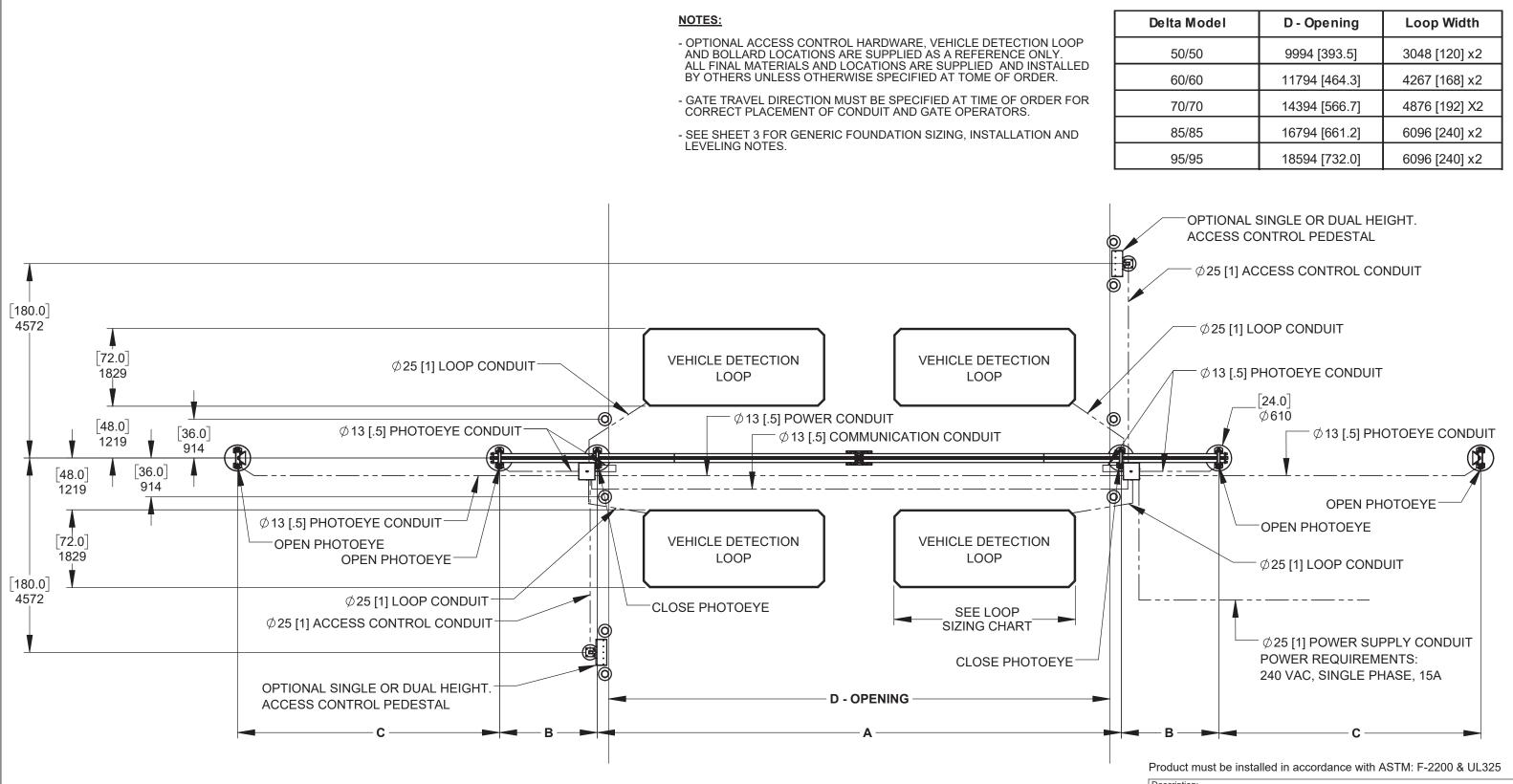
DIMENSIONS ARE SHOWN IN MILLIMETERS. DIMENSIONS SHOWN IN [] ARE IN INCHES							
Delta Model	н	А	В	С	D	Umax	SP
50/50/200	2000 [78.7]	10520 [414.2]	2300 [90.6]	5260 [207.1]	9994 [393.5]	25840 [1017.3]	141 [5.55]
50/50/250	2500 [98.4]		2000 [00.0]	0200 [2011]	0004 [000.0]	20040 [1017.0]	141 [0.00]
60/60/200	2000 [78.7]	12320 [485.0]	2300 [90.6]	6160 [242.5]	11784 [464.3]	29440 [1159.1]	141 [5.55]
60/60/250	2500 [98.4]		2000 [00.0]	0100 [212:0]		20110[1100.1]	[[0:00]
70/70/200	2000 [78.7]	14920 [587.4]	2800 [110.2]	7460 [293.7]	14394 [566.7]	35640 [1403.1]	143 [5.63]
70/70/250	2500 [98.4]						[0.00]
85/85/200	2000 [78.7]	17320 [681.9]	2800 [110.2]	8660 [340.9]	16794 [661.2]	40440 [1592.1]	143 [5.63]
85/85/250	2500 [98.4]		2000 [110.2]				[0.00]
95/95/200	2000 [78.7]	19120 [752.8]	2800 [110.2]	9560 [376.4]	18594 [732.0]	44040 [1733.9]	141 [5.55]

DIMENSIONS ARE SHOWN IN MILLIMETERS, DIMENSIONS SHOWN IN L. LARE IN INCHES





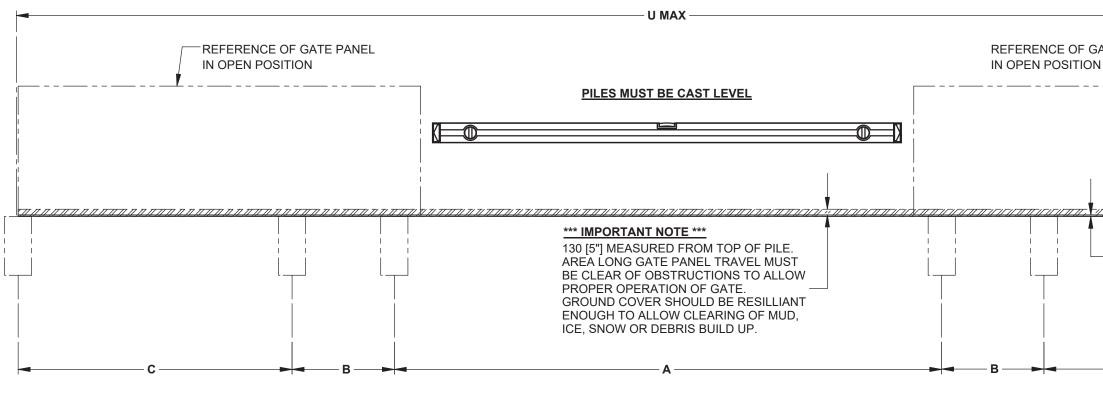


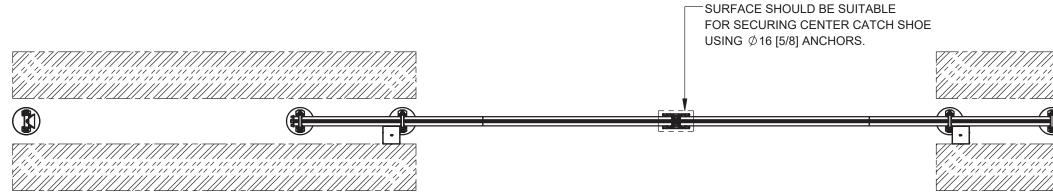


115 Lowson Crescent Winnipeg, Manitoba, Canada, R3P 14 Phone: 1-866-300-1110 **E** Fax: 1-204-284-1868 Web: www.wallaceperimetersecurity

Delta Model	D - Opening	Loop Width	
50/50	9994 [393.5]	3048 [120] x2	
60/60	11794 [464.3]	4267 [168] x2	
70/70	14394 [566.7]	4876 [192] X2	
85/85	16794 [661.2]	6096 [240] x2	
95/95	18594 [732.0]	6096 [240] x2	

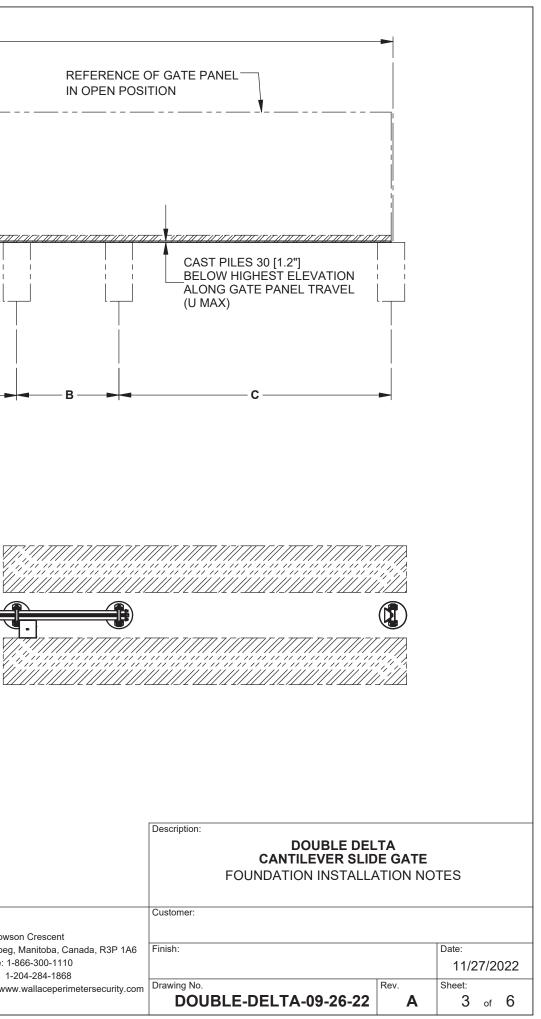
	Description:						
	DOUBLE DELTA CANTILEVER SLIDE GATE GENERIC SITE LAYOUT / CONDUIT REQUIREMENTS						
	Customer:						
A6	Finish: SEE FINISH NOTES	Date: 11/27/2022					
.com	Drawing No. DOUBLE_DELTA-09-26-22	Rev.	Sheet: 2 of 6				

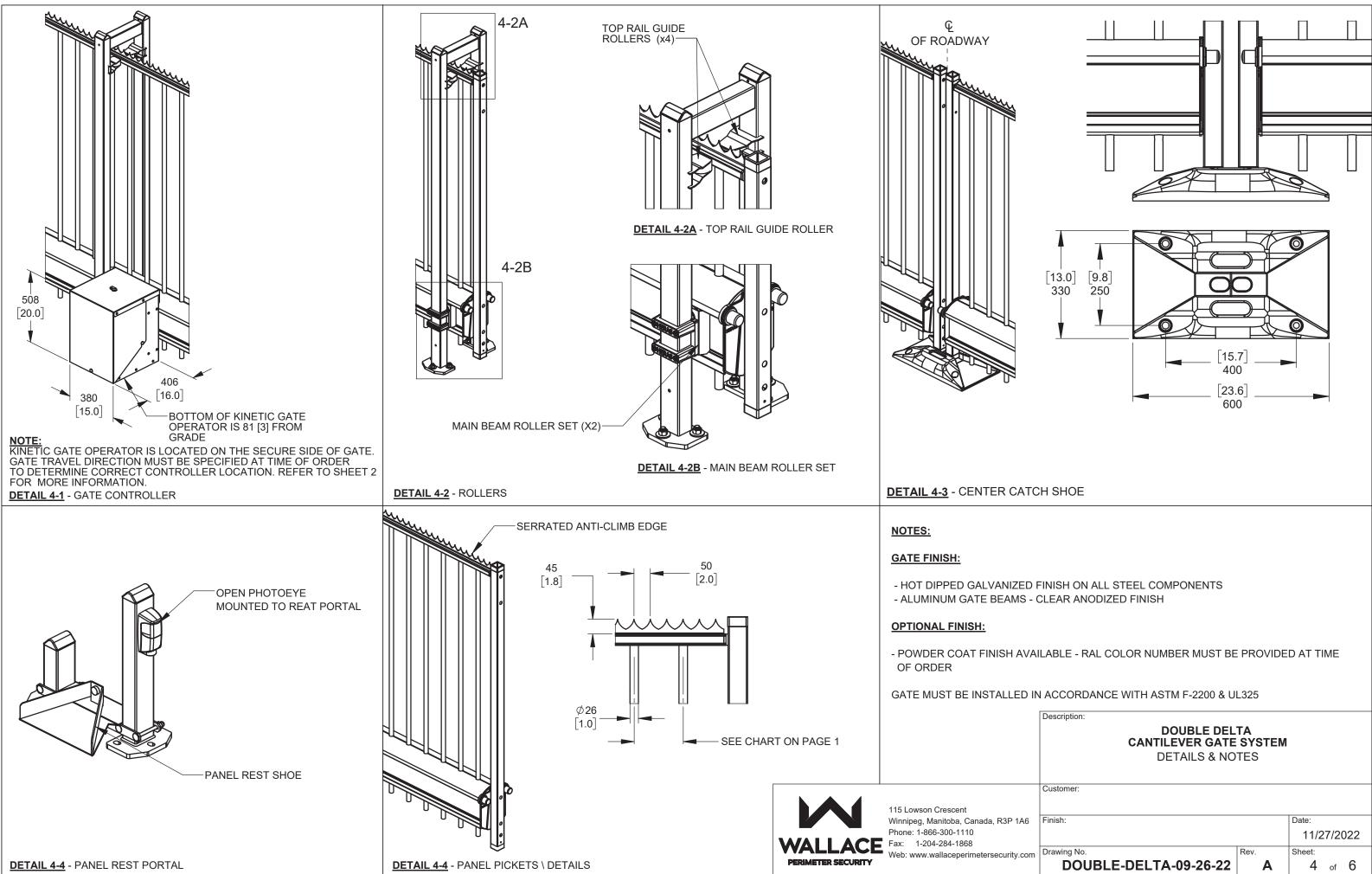






115 Lowson Crescent Winnipeg, Manitoba, Canada, R3P 1A6 Finish: Phone: 1-866-300-1110 Fax: 1-204-284-1868 Web: www.wallaceperimetersecurity.com Drawing No.





0				
D	OUBL	E-DE	LTA-0	9-26-22

